
Craft Your Own Germ-Repelling Arsenal: The Ultimate Guide to DIY Hand Sanitizer

Dive into the World of Homemade Hygiene: A Comprehensive Guide for Beginners

In today's health-conscious society, hand hygiene has taken center stage. However, with the proliferation of chemical-laden hand sanitizers, concerns about potential health risks have emerged. Enter the realm of homemade hand sanitizers – a natural and effective solution. This beginner's guide will empower you with the knowledge and recipes to create your own germrepelling arsenal, ensuring the well-being of your hands and loved ones.

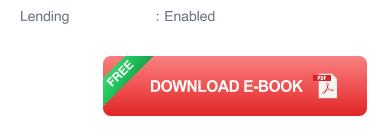
Understanding the Essentials of Hand Sanitizers

Hand sanitizers are liquids or gels that eliminate germs and bacteria on the skin's surface. They typically contain alcohol (ethanol or isopropanol) as the primary active ingredient, which disrupts the cell membranes of microorganisms, leading to their destruction. However, conventional hand sanitizers often include harsh chemicals that can cause dryness, irritation, and even allergic reactions.



Make Your Own Hand Sanitizer: The Beginner's Guide to Create Homemade Hand Sanitizer With Natural

Recipes by Cathy Bryanne 4.5 out of 5 Language : English File size : 1309 KB Text-to-Speech : Enabled Screen Reader : Supported Enhanced typesetting : Enabled Print length : 16 pages



Homemade hand sanitizers offer a natural alternative, utilizing ingredients like essential oils, aloe vera, and witch hazel, which possess antibacterial and soothing properties. By crafting your own hand sanitizer, you have complete control over the ingredients and can tailor it to your specific needs and preferences.

Natural Ingredients for Germ-Fighting Hand Sanitizers

The following natural ingredients pack a punch against germs while nourishing your skin:

- Essential oils: Tea tree oil, lavender oil, and peppermint oil have potent antimicrobial properties.
- Aloe vera: Soothes and moisturizes skin, reducing dryness and irritation.
- Witch hazel: A natural astringent that cleanses and tones skin, while inhibiting bacterial growth.
- **Glycerin:** A humectant that attracts moisture, keeping skin hydrated.
- Vitamin E: An antioxidant that protects skin from environmental damage.

DIY Hand Sanitizer Recipes for Various Needs

Craft your perfect hand sanitizer based on your preferences and skin type:

1. Classic Alcohol-Based Hand Sanitizer

Ingredients:

- 99% isopropyl alcohol: 2 cups
- Tea tree oil: 10 drops
- Lavender oil: 5 drops
- Distilled water: 1/4 cup (optional)

Instructions:

- 1. Combine alcohol, essential oils, and distilled water (if using) in a bowl.
- 2. Stir thoroughly to blend ingredients.
- 3. Pour mixture into a clean dispenser bottle.

2. Moisturizing Aloe Vera Hand Sanitizer

Ingredients:

- Aloe vera gel: 1 cup
- 95% ethanol: 1/2 cup
- Tea tree oil: 10 drops
- Witch hazel: 1/4 cup
- Glycerin: 1 tablespoon

Instructions:

- 1. Blend aloe vera gel, ethanol, essential oils, witch hazel, and glycerin in a blender until smooth.
- 2. Store in an airtight container or dispenser bottle.

3. Gentle Witch Hazel Hand Sanitizer

Ingredients:

- Witch hazel: 1 cup
- 70% isopropyl alcohol: 1/2 cup
- Tea tree oil: 5 drops
- Glycerin: 1 tablespoon (optional)

Instructions:

- 1. Combine witch hazel, alcohol, and essential oil in a bowl.
- 2. Stir well.
- 3. Add glycerin for extra moisture (optional).
- 4. Store in a dispenser bottle.

Tips for Using Homemade Hand Sanitizers

- Always test on a small area of skin before applying to larger areas.
- Use a nickel-sized amount of hand sanitizer to effectively kill germs.
- Rub your hands together for at least 20 seconds to ensure thorough coverage.

- Reapply as needed, especially after touching surfaces or being in public areas.
- Store homemade hand sanitizers in a cool, dark place for up to 2 weeks.

With this comprehensive guide, you're empowered to create your own natural and effective hand sanitizers. By embracing the power of essential oils, aloe vera, and witch hazel, you can safeguard your hands from germs without resorting to harsh chemicals. Embrace the simplicity and effectiveness of DIY hand sanitizers, and enjoy the peace of mind that comes with protecting your health and well-being.

Invest in "The Beginner's Guide to Create Homemade Hand Sanitizer with Natural Recipes" and delve deeper into the art of crafting your own germrepelling arsenal. This meticulously crafted guide will provide you with an abundance of recipes, tips, and insights to ensure you have all the knowledge and tools needed to keep your hands clean and protected.




Make Your Own Hand Sanitizer: The Beginner's Guide to Create Homemade Hand Sanitizer With Natural

Recipes by Cathy Bryanne


****	4.5 out of 5
Language	: English
File size	: 1309 KB
Text-to-Speech	: Enabled
Screen Reader	: Supported
Enhanced typesetting : Enabled	
Print length	: 16 pages
Lending	: Enabled





Escape to the Culinary Paradise: "Truck Stop Deluxe In Napa Valley" Promises an Unforgettable Wine Country Adventure

Prepare your palate for an extraordinary culinary adventure in the heart of Napa Valley. "Truck Stop Deluxe In Napa Valley" is an immersive journey through...



A Taste of the Unusual: Discover the Enchanting World of Cindy Supper Club

Prepare to be captivated by "Cindy Supper Club," a literary masterpiece that transports you to an extraordinary realm of culinary delights and enigmatic encounters. Within its...